

# SHORT COMMUNICATION

# Habitat differences and occurrence of native and exotic ants on Okinawa Island

Motoki KATAYAMA and Kazuki TSUJI

Department of Environmental Sciences and Technology, Faculty of Agriculture, University of the Ryukyus, Nishihara, Okinawa, Japan

#### Abstract

Ant fauna on *Mallotus japonicus*, a shrub with extrafloral nectaries, was investigated in two types of habitat (the villages and the forest-edges) on subtropical Okinawa Island, Japan. Twenty and 16 ant species were found, including 11 and 6 tramp species in the villages and in the forest-edges, respectively. Occurrence of tramp species was higher in the villages than in the forest edges, supporting the idea that tramp species tend to dominate in disturbed habitats. Nevertheless, the richness of native ants was almost the same across the two habitat types. Consequently, the ant species diversity on *M. japonicus* appeared higher in the villages. However, monitoring has to be continued to determine whether the above findings represent a stable phenomenon of the community or just a temporary state.

Key words: ant-plant interactions, disturbance, EFNs, Euphorbiaceae, exotic ants, Formicidae, tramp ants.

Exotic ants, called tramp species, have invaded many regions of the world by unintentional transport by humans. Those ants often cause negative impacts on biodiversity of native organisms (Holway et al. 2002). Literature suggests that tramp species prefer disturbed environments (Holway et al. 2002; Nakamaru et al. 2007). This is true for the main island of Okinawa, a subtropical region of Japan, where many tramp species have already invaded (Japanese Ant Database Group 2007); tramp species are common in open and disturbed habitats but almost absent in primary forests (Yamauchi & Ogata 1995). However, a recent study showed that tramp species have already invaded edges of primary and semi-primary forests of this island (Suwabe et al. 2009), whereas their impact on the native ant fauna is still to be studied.

It is known that ants are strongly attracted to nectarsecreting glands called extrafloral nectaries (EFNs) of various plant species (Bentley 1977). Sugars are the largest constituent of the nectar, followed by little amino-acid contents (Koptur 1992; Heil *et al.* 2000; Blüthgen et al. 2004). Such resource substantially benefits ant workers (Lach et al. 2009) especially those of tramp species so that the availability of nectar is considered to make tramp species dominant against native ant species (Addison & Samways 2000; Lach 2003). Mallotus japonicus (Thunb.) Muell. Arg. (Euphorbiaceae) is a pioneer woody plant dominating disturbed lands at an early stage of ecological succession in Okinawa (Horikawa 1972). This plant possesses EFNs, as other species belonging to the genus Mallotus do (Fiala & Maschwitz 1991; Blüthgen & Reifenrath 2003). Given the characteristics of tramp ants and M. japonicus, one could infer that tramp species might be more easily detectable on M. japonicus than in other microhabitats, because its nectar might be an important food resource for tramp ants. Here we compared occurrence of tramp and native ant species between habitats experiencing a different degree of human disturbance in Okinawa by focusing on ants found on M. japonicus trees.

Field survey was conducted in Kunigami village, the northern part of the main island of Okinawa where natural and semi-natural forests are relatively well conserved, in September and November 2006 (Fig. 1). *Mallotus japonicus* trees were chosen haphazardly in two types of habitat (the villages and the forest-edges). The habitat type the "villages", consists of open lands such as back yards located inside three settlements, i.e. Yona

*Correspondence:* Motoki Katayama, Department of Environmental Sciences and Technology, Faculty of Agriculture, University of the Ryukyus, Nishihara, Okinawa 9030213, Japan. Email: motok.k.ryuk@gmail.com *Received 1 June 2009; accepted 24 April 2010.* 

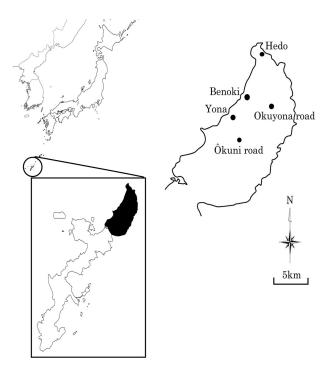


Figure 1 Map of study sites on the main island of Okinawa, Japan. All these study sites are located in Kunigami village, the northern part of this island.

(n = 26), Benoki (n = 29), and Hedo (n = 20), and the "forest-edges" represents semi-primary forest borders faced to the paved roads, i.e. Ookuni-road (n = 31) and Okuyona-road (n = 37) (Fig. 1). The former habitat type should be subject to more frequent human disturbances than the latter. On each M. japonicus tree, ants feeding on extrafloral nectar were sought and collected by an aspirator for 3 min in the daytime. The number of ants collected during a 3-minute sampling unit is usually small. However, a preliminary study indicates that this procedure has a high repeatability with regard to following variables: the proportion of exotic ant individuals to all ant individuals and that of exotic ant species to all ant species (data not shown). The ant biology, i.e. conspecific individuals usually distribute in aggregation around their nest, might account for such temporal stability of these variables, i.e. the proportion of the number of exotic ant species to all ant species, and that of exotic ant individuals to all ant individuals. Ants that had touched their mouth parts to EFNs were assumed to have been feeding on nectar. The study areas and the height (mean  $\pm$  SD) of investigated trees were presented in Table 1.

Twenty ant species in the villages and 16 in the forestedges were recorded, including 11 and 6 tramp species, respectively (Table 2). We identified and classified native

Table 1 The height of investigated trees in each study site

	Study	Height (cm)		The number of	
	area (m <sup>2</sup> )	Mean	SD	trees investigated	
The villages					
Yona	600	102.6	64.9	26	
Benoki	400	65.5	48.0	29	
Hedo	300	22.8	12.4	20	
The forest-edges					
Okuyona road	500	77.6	48.7	37	
Ookuni road	400	98.9	49.9	31	

and tramp species following descriptions of previous studies (Yamauchi & Ogata 1995; Yamane et al. 1999; Seifert 2003; Japanese Ant Database Group 2007; LaPolla et al. 2010; K. Yamauchi pers. com.). The native ant species caught in this study represent 14% of native ant fauna in the main island of Okinawa, and the tramp species collected represent 50% of tramp species recorded so far in this island (Japanese Ant Data Base 2007). The mean number of native species collected per tree was not statistically significantly different between the two habitat types (in the villages  $1.2 \pm 0.84$  SD and in the forest-edges  $1.15 \pm 0.83$  SD, t = 0.38, d.f. = 141, P = 0.71), whereas the mean number of tramp species captured per tree was higher in the villages [(0.64  $\pm$ 0.54 SD (villages) and 0.43  $\pm$  0.50 SD (forest-edges), t = 2.46, d.f. = 141, P = 0.015] (Fig. 2).

The mean number of native ant individuals per tree was larger in the villages (the villages  $4.32 \pm 5.34$  SD and the forest-edges  $3.04 \pm 4.10$  SD, nested ANOVA, P = 0.012), whereas that of tramp ants did not differ between the two habitats (the villages  $1.97 \pm 2.65$  SD and the forest-edges  $1.58 \pm 2.38$  SD, nested ANOVA, P = 0.25) (Fig. 2). The total ant abundance per tree was also significantly higher in the villages than in the forest-edges ( $6.21 \pm 5.05$  SD and  $4.63 \pm 3.86$  SD, nested ANOVA, P = 0.013).

The ant species diversity on *M. japonicus* was compared between the two habitat types using the species rank-abundance relationship (Hubbell 2001) (Fig. 3). The abundance in Figure 3 (Y axis) represents the total number of workers of the focal species captured in each type of habitats. There was a statistically significant difference in the slope of the regression line between the villages and the forest-edges (t = 3.80, d.f. = 32, P < 0.001). The lower species richness and the steeper slope in the forest-edge may suggest that the ant community is more diverse in the villages than in the forest-edges (see also the results of other diversity indices mentioned later).

Since the height of trees investigated differed between the two habitats (the villages vs. the forest-edges,

	Number of ant individuals pooled over all sites	The villages			The forest-edges	
		$\frac{\text{Yona}}{(26)}  \frac{\text{Benok}}{(29)}$	Benoki	$\frac{\text{Hedo}}{(20)}$	Okuyona road (37)	Ookuni road (31)
			(29)			
Dolichoderinae						
Tapinoma melanocephalum (Fabrisius) <sup>†</sup>	1	1	0	0	0	0
Technomyrmex brunneus Forel <sup>†</sup>	65	0	8	5	9	2
Formicinae						
Anoplolepis gracilipes F. Smith <sup>+</sup>	23	2	2	0	1	1
Camponotus bishamon Terayama	1	0	0	0	0	1
Camponotus sp.	1	0	0	0	0	1
Nylanderia amia (Forel)	1	1	0	0	0	0
Nylanderia ryukyuensis (Terayama)	101	15	13	4	16	10
Nylanderia yambaru (Terayama)	18	1	0	1	7	2
Myrmicinae						
Cardiocondyla kagutsuchi Terayama <sup>†</sup>	7	0	3	0	2	0
Cardiocondyla wroughtonii (Forel) <sup>†</sup>	19	0	1	0	5	1
Monomorium chinense Santschi	48	3	0	13	2	1
Monomorium floricola (Jerdon) <sup>†</sup>	1	0	0	2	0	0
Monomorium intrudens F. Smith	143	5	19	0	0	0
Pheidole fervens F. Smith <sup>†</sup>	96	5	1	6	0	9
Pheidole megacephala (Fabricius) <sup>†</sup>	16	5	0	0	0	0
Pheidole noda F. Smith	81	4	0	0	9	10
Pheidole pieli Santschi	10	0	3	0	0	0
Prystomyrmex punctatus (F. Smith)	99	1	4	0	5	0
Pyramica benten (Terayama, Lin et Wu))	1	0	0	0	1	0
<i>Temnothorax indra</i> (Terayama & Onoyama)	2	0	0	0	2	0
Tetramorium bicarinatum (Nylander) <sup>†</sup>	31	1	2	0	2	3
Tetramorium lanuginosum Mayr <sup>†</sup>	8	1	1	1	0	0
Tetramorum nipponense Wheeler	4	0	0	1	0	1
Tetramorium simillimum (F. Smith) <sup>+</sup>	3	2	0	0	0	0

Table 2 Number of ant individuals and the number of trees on which each ant species found in each study site

The number of trees investigated in each study site is in parentheses. <sup>†</sup>tramp ant.

t = -2.23, d.f. = 141, P = 0.027) (Table 1), this could cause the patterns observed above. The multiple logistic regression analysis of the occurrence of each of the four most common ant species (found on more than 10 trees: Technomyrmex. brunneus Forel, Nylanderia ryukyuensis (Terayama), Monomorium chinense Santschi, Monomorium intrudens F. Smith), in which the site-average tree height (covariate) and the "site" (random factor) were used as the independent variables, detected no statistically significant effect of the tree height on the occurrence of any ant species (data not shown), whereas the effect of "site" was statistically significant in two species (M. chinense and M. intrudens: P < 0.05). Furthermore, none of the three indices for species diversity (the mean number of ant species per tree, Simpson's index of diversity, MacArthur's index of diversity; calculated in each study site) was statistically significantly correlated to the site-mean tree height (the mean species number: r = 0.13, P > 0.05, Simpson's index: r = -0.63, P > 0.05, MacArthur's index: r = 0.72, P > 0.05).

Tramp species more strongly dominated (both in species richness and abundance) in the villages than in the forest-edges, supporting the view that ecological dominance of tramp species is associated with human disturbance (Holway et al. 2002; King & Tschinkel 2006, 2008; Nakamaru et al. 2007). Although it is known that tramp species tend to competitively exclude native ants in many island ant communities (Holway et al. 2002), this tendency was unclear in this study, and a substantial number of native ants were found in both habitats (9 in the villages and 10 in the forest-edges). As a result it was suggested that the species diversity was higher in the villages. Underlying ecological mechanisms of the observed coexistence of exotic and native ants are of interest. However, it is possible that the observed pattern represents temporary state and tramp ants might exclude native ants in the future. Therefore, monitoring has to be continued.

Various ants, both native and exotic, are found on *M*. *japonicus*. Although the observation that many of them

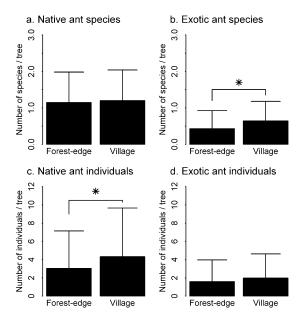


Figure 2 The mean number  $(\pm SD)$  of ant species (a, b) and individuals (c, d) per tree in each habitats. (a, c): native ants; (b, d): exotic ants. \*: P < 0.05.

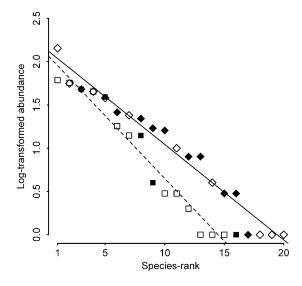


Figure 3 The relationship between species rank and logtransformed abundance in the two habitat types. open diamonds: the villages, native ants; solid diamonds: the villages, tramp ants; open squares: the forest-edges, native ants; solid squares: the forest-edges, tramp ants. The regression line in the villages (solid) and that of in the forest-edges (dashed) were shown (the villages: y = -0.11 + 2.15,  $R^2 = 0.968$ ; the forestedges: y = -0.14 + 2.1,  $R^2 = 0.957$ ). X axis represents the species-rank according to the abundance and Y axis represents the log-transformed abundance.

were touching their mouthpart to EFNs of this plant might suggest that ants were consuming the nectar, we admit that a more rigorous experimental study is required to examine if ants really consume the nectar or not. Furthermore, given that *M. japonicus* provides foods for ants including exotic species, future studies should focus on whether the use of EFNs of *M. japonicus* accounts for the domination of tramp species in disturbed habitats in Okinawa, or not.

## ACKNOWLEDGEMENTS

We thank K. Yamauchi for his advice on taxonomy of *Cardiocondyla*. This study was supported in part by KAKENHI (Nos. 17207003, 17657029, 18370012, and 18047017). Voucher specimens were deposited in the Entomological Laboratory of University of the Ryukyus.

### REFERENCES

- Addison P, Samways MJ (2000) A survey of ants (Hymenoptera: Formicidae) that forage in vineyards in the Western Cape Province, South Africa. *African Entomol*ogy 8, 251–260.
- Bentley BL (1977) Extrafloral nectaries and protection by pugnacious bodyguards. *Annual Review of Ecology and Systematics* 8, 407–427.
- Blüthgen N, Reifenrath K (2003) Extrafloral nectaries in an Australian rainforest: structure and distribution. Australian Journal of Botany 51, 515–527.
- Blüthgen N, Gottsberger G, Fiedler K (2004) Sugar and amino acid composition of ant-attended nectar and honeydew sources from an Australian rainforest. *Austral Ecology* 29, 418–429.
- Fiala B, Maschwitz U (1991) Extrafloral nectaries in the genus Macaranga (Euphorbiaceae) in Malaysia: comparative studies of their possible significance as predispositions for myrmecophytism. Biological Journal of the Linnean Society 44, 287–305.
- Heil M, Fiala B, Baumann B, Linsenmair KE (2000) Temporal, spatial and biotic variations in extrafloral nectar secretion by *Macaranga tanarius*. *Functional Ecology* 14, 749–757.
- Holway DA, Lach L, Suarez V, Tsutsui ND, Case TJ (2002) The causes and consequences of ant invasions. *Annual Review of Ecology and Systematics* 33, 181–233.
- Horikawa Y (1972) Atlas of the Japanese Flora. An Introduction to Plant Sociology of East Asia. Gakken, Tokyo.
- Hubbell SP (2001) The Unified Neutral Theory of Biodiversity and Biogeography. Princeton University Press, Princeton.
- Japanese Ant Database Group (2007) *Japanese Ant Image Database 2007 β [database on the internet]*. [Cited 1 Dec 2007.] Available from URL: http://ant.edb.miyakyou.ac.jp/J/index.html
- King JR, Tschinkel WR (2006) Experimental evidence that the introduced fire ant, *Solenopsis invicta*, does not competitively suppress co-occurring ants in a disturbed habitat. *Journal of Animal Ecology* **75**, 1370–1378.

- King JR, Tschinkel WR (2008) Experimental evidence that human impacts drive fire ant invasions and ecological change. *Proceedings of the National Academy of Sciences of the USA* **105**, 20339–20343.
- Koptur S (1992) Extrafloral nectary-mediated interactions between insects and plants. In: Bernays E (ed.) *Insect Plant Interactions*, Vol. IV, pp 81–129. CRC Press, Boca Raton, FL.
- Lach L (2003) Invasive ants: unwanted partners in ant-plant interactions? Annals of the Missouri Botanical Garden 90, 91–108.
- Lach L, Hobbs RJ, Majer JD (2009) Herbivory-induced extrafloral nectar increases native and invasive ant worker survival. *Population Ecology* **51**, 237–243.
- LaPolla JS, Brandy SG, Shattuck SO (2010) Phylogeny and taxonomy of the *Prenolepis* genus-group of ants (Hymenoptera: Formicidae). *Systematic Entomology* 35, 118–131.
- Nakamaru M, Beppu Y, Tsuji K (2007) Does disturbance favor dispersal? An analysis of ant migration using the

colony-based lattice model. *Journal of Theoretical Biology* **248**, 288–300.

- Seifert B (2003) The ant genus Cardiocondyla (Insecta: Hymenoptera: Formicidae) – a taxonomic revision of the C. elegans, C. bulgarica, C. batesii, C. nuda, C. shuckardi, C. stambuloffii, C. wroughtonii, C. emeryi, and C. minutior species groups. Annalen der Naturhistorisches Museums in Wien 104, 203–338.
- Suwabe M, Ohnish H, Kikuchi T, Kawara K, Tsuji K (2009) Difference in seasonal activity pattern between non-native and native ants in subtropical forest of Okinawa Island, Japan. Ecological Research 24, 637–643.
- Yamane S, Ikudome S, Terayama M (1999) *Identification Guide to the Auleate of the Nansei Islands, Japan.* Hokkaido University Press, Sapporo. (In Japanese.)
- Yamauchi K, Ogata K (1995) Social structure and reproductive systems of tramp versus endemic ants (Hymenoptera: Formicidae) of the Ryukyu islands. *Pacific Science* 49, 55–68.